

ART 40

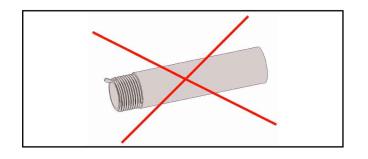
2 Piece Brass Ball Valve Parallel & Taper F/F Ends



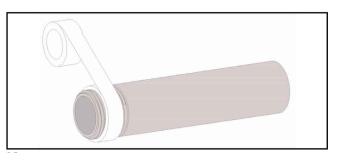
Installation Instructions

This datasheet is designed as a guide and should not be regarded as wholly accurate in every detail. We reserve the right to amend the specification of any product without notice.

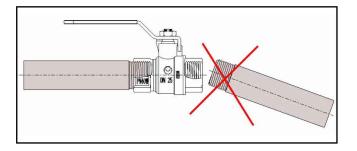
ART 40 Installation Instructions



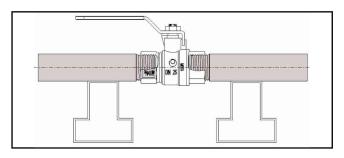
The threaded ends of the pipes should be free from burrs



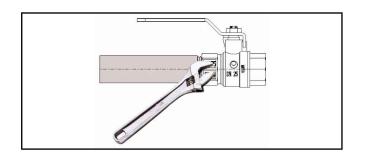
The screwed connections should be made using the minimum amount of PTFE tape



The connecting pipes should be on the correct perpendicular axis

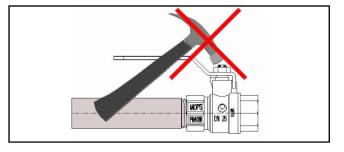


The connecting pipe should be well supported to avoid bending the valve



The valve should be held in position with a spanner while the connecting pipes are screwed in

Technical Data	
Maximum Pressure	1/4" - 2" 40 bar 2 1/2" - 4" 25 bar
Maximum Temperature	-20°C to +130°C



The valve or connecting pipes should not be forced into position

Albion Distribution Ltd

Fall Bank Ind. Est. Dodworth Barnsley S.Yorkshire S75 3LS Telephone : 01226 729900 Fax : 01226 288011

Telephone :	01226 729900
Fax :	01226 288011
Email :	sales@albiondistribution.co.uk