

Technical Data	
Max Pressure	16 Bar
Working Temperature	0°C to +80°C

ART 6500

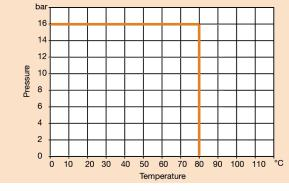
PN16 Adjustable Pressure Relief / Sustaining Valve

Features

- Automatic Control Valve
- Suitable for potable water applications
- WRAS approved epoxy coated body
- Pressure adjusted by Integral Pilot Valve
- Conforms to BS EN 558-1 Series 1
- Flange conforms to BS EN 1092 PN16
- Available flanged PN25

· Stainless steel pilot tubing and valves

Pressure/Temperature



DN	50	65	80	100	125	150	200	250	300
L	230	290	310	350	400	480	600	730	850
Е	165	185	200	220	250	285	340	405	460
С	125	145	160	180	210	240	295	355	410
n-d	4-Ø19	4-Ø19	8-Ø19	8-Ø19	8-Ø19	8-Ø23	12-Ø23	12-Ø28	12-Ø28
В	270	290	305	325	355	390	435	500	565
Н	485	505	520	540	570	605	660	725	780
H1	402	412	420	430	445	463	491	523	651
Kgs	13	17	23	30	65	69	132	315	420

Ν.	Part Name	Materials
1	Body	Ductile Iron
2	Stem	Stainless Steel 304
3	Seat	Stainless Steel 304
4	O-Ring	NBR
5	Disc Ring	NBR
6	Disc Retailer	Ductile Iron
7	Disc Guide	Ductile Iron
8	Diaphragm	NBR + Nylon
9	Diaphragm Washer	Ductile Iron
10	Spring	Stainless Steel 304
11	Cover Bearing	Stainless Steel 304
12	Screw	Stainless Steel 304
13	Washer	Stainless Steel 304
14	Cover	Ductile Iron
15	Strainer	Stainless Steel 304
16	Ball Valve	Stainless Steel 304
17	Gauge	Stainless Steel 304
18	Needle Valve	Stainless Steel 304
19	Pilot Valve	Stainless Steel 304
20	Ball Valve	Stainless Steel 304

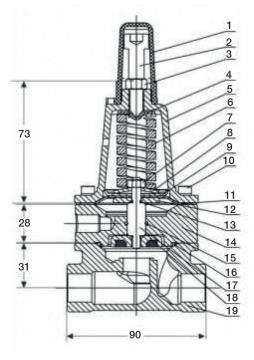
Dimensions in mm

This data sheet is designed as a guide and should not be regarded as wholly accurate in every detail. We reserve the right to amend the specification of any product without notice.



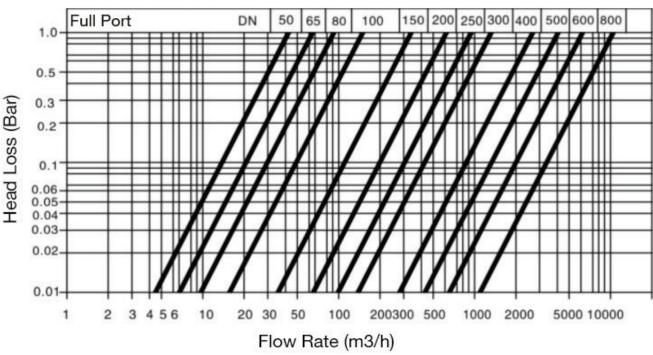
ART 6500

Pilot Valve Detail



Fitted with standard Pilot Valve 0.70 to 12.00 Bar (10 to 175 PSI)

Pilot Valve					
N.	Part Name	Materials			
1	Сар	ABS			
2	Adjusting Screw	Stainless Steel 304			
3	Locking Nut	Stainless Steel 304			
4	Upper Spring Holder	Stainless Steel 304			
5	Cover	Stainless Steel 304			
6	Spring	Stainless Steel 304			
7	Nut	Stainless Steel 304			
8	Lower Spring Holder	Stainless Steel 304			
9	Diaphragm Washer	Stainless Steel 304			
10	Screw	Stainless Steel 304			
11	Diaphragm	NBR + Nylon			
12	Disc Holder	Stainless Steel 304			
13	O-Ring	NBR			
14	Guide	Stainless Steel 304			
15	O-Ring	NBR			
16	O-Ring	NBR			
17	Stem	Stainless Steel 304			
18	Disc	Stainless Steel 304 + NBR			
19	Body	Stainless Steel 304			



Flow curve of the main valve at fully open status