## **ART 1560**

# Straight Wheel Head





#### **Technical data**

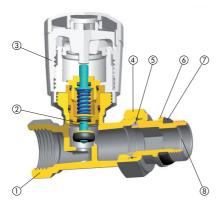
10 Bar Max pressure: Max working temp: 100°C

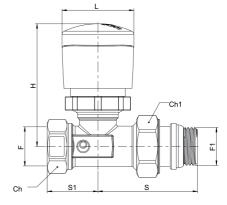


#### Features

- Screwed BSP Parallel M/F (ISO 228/1)
- Auto seal tail piece
- Suitable for use with all radiators
- BSP to copper adaptor available on request
- · Available with pre-setting option





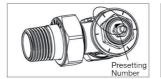


N.	Part Name	Materials
1	Body	Nickel Plated Brass (CW617N)
2	Bonnet	Nickel Plated Brass (CW617N)
3	Handle	ABS
4	Nut	Nickel Plated Brass (CW617N)
5	Gasket	PTFE
6	Washer	Nickel Plated Brass (CW614N)
7	Gasket Rubber	EPDM
8	Tail Piece	Nickel Plated Brass (CW617N)

DN	3/8"	1/2"	3/4"
S	49	54	63
S1	25	28	33
Н	66	66	68
L	39	39	39
Ch	22	26	32
Ch1	25	30	37

### Presetting



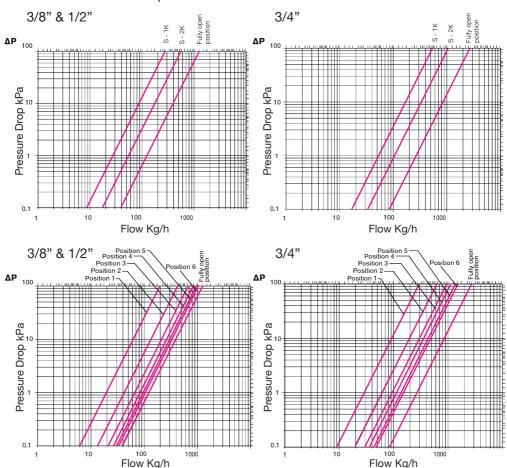




## **ART 1560**



Flow and Pressure Drop without thermostatic head



1) Unscrew the cap (or manual handle), tighten the nut clockwise to the limit and identify notch's position. 2) Unscrew the nut to the chosen setting position according to the chart above.

Po	sition	60°	120°	180°	240°	300°	360°
		1	2	3	4	5	6
		±60%	±50%	±40%	±30%	±20%	±20%
3/8"	& 1/2"	62	135	210	270	308	330
3	3/4"	92	198	300	363	431	483

N.B. Pre-setting at the minimum (all closed) does not guarantee the complete closure of the valve, this operation is only guaranteed by handwheel or cap closure. Do not force the pre-setting once in the complete closure position and do not exceed 3 complete rotations from complete closure position.

Pg. 2/2